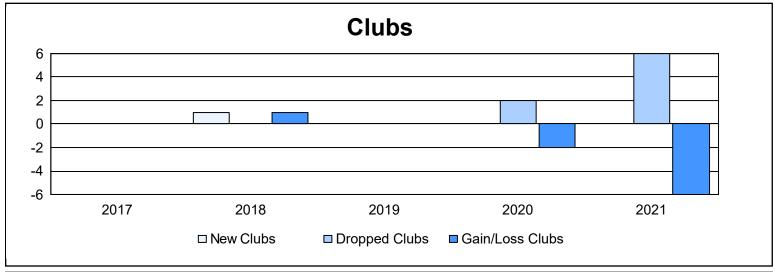
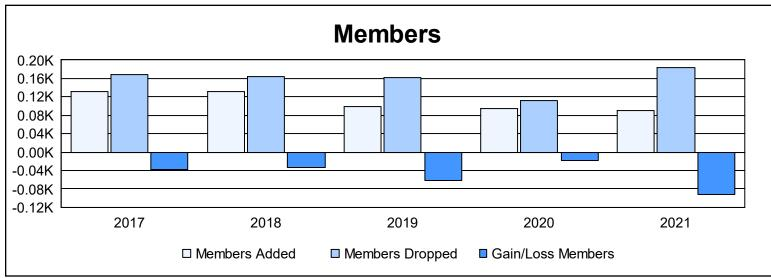
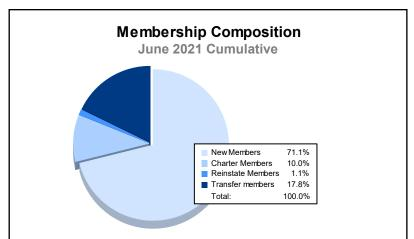
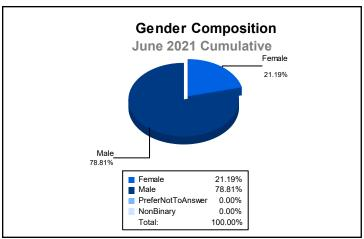
District 104 B As of June 2021 Cumulative

Year	New Clubs	Dropped Clubs	Gain/ Loss Clubs	New Members	Charter Members	Reinstate Members	Transfer Members	Total Member Added	Total Members Dropped	Gain/ Loss Members
2016-2017	0	0	0	121	0	5	5	131	169	-38
2017-2018	1	0	1	97	27	3	4	131	165	-34
2018-2019	0	0	0	94	0	3	3	100	162	-62
2019-2020	0	2	-2	88	0	2	4	94	113	-19
2020-2021	0	6	-6	64	9	1	16	90	183	-93
Average	0	2	-1	93	7	3	6	109	158	-49









MBR0065 Page 2 of 2 8/17/2021 9:42:21AM